# GARDENIA I – EVERYDAY BATHS

 $54\frac{1}{4} \times 41 \times 23\frac{1}{8}$  inches

SOAKER MODEL #2354410 WHIRLPOOL MODEL #2354411



## AQUATIC ADVANTAGE

- National distribution
- 7 manufacturing facilities
- Private fleet
- Centralized customer service
- Field support

#### **COLOR OPTIONS**

Stock	Upgraded	Premium
White	Almond Biscuit/Linen Bone	Black Mexican Sand Sand Bar Sterling Silver

## **FEATURES**

- Garden tub
- Integral tiling flange (3T)
- 6-1/2" wainscot
- Ergonomic backrest
- Integral skirt
- Slip-resistant textured bottom
- Center rear drain
- AcrylX<sup>™</sup> applied acrylic surface
- Lifetime limited warranty

## Whirlpool Features:

- 4 directional hydrotherapy jets
- Available in White and Biscuit/Linen only
- Color matched trim
- Pneumatic on/off control
- Advanced safety suction system

## **OPTIONS**

Designer drain, waste
& overflow



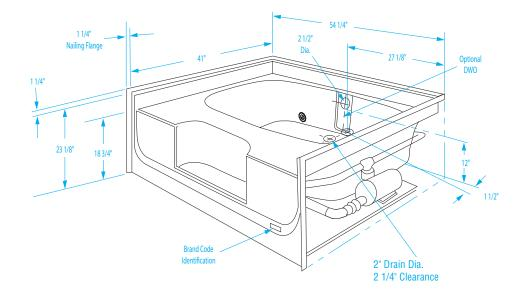


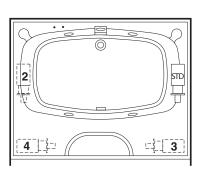


## **GARDENIA I**

54 1/4 × 41 × 23 1/8 inches







FEATURES lbs Dimensional Tolerance ± %". Dimensions needed for site preparation should be measured from the unit. Aquatic assumes no responsibility for preparatory work.

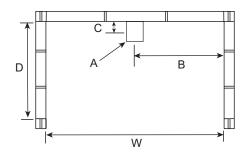
Model #	Material	Jets	Motor	Controls	Drain	Net Wt.	Pkg. Wt.
Soaker #2354410	$AcrylX^{TM}$	-	-	-	Center Rear	98	103
Whirlpool #2354411	AcrylX™	4	63 GPM	Pneumatic	Center Rear	148	153

### **DIMENSIONS**

Specifications	inches
Width: Overall / Net	54 1/4 (1380
Depth: Overall / Net	42 1/4 / 41
Height: Overall / Net	24 % / 23 %
Enclosure Opening	50 1/4
Skirt Height	18 3⁄4
Drain Rough-In (from Back Wall)	1 ½
Drain Rough-In (from Side Wall)	27 1/8
Drain: Diameter / Clearance	2 / 2 1/4

### FRAMING DIMENSIONS inches

Туре	<b>D</b> Depth	<b>W</b> Width	<b>H</b> Height	А	В	С
Alcove	42 1/4	54 <b>%</b>	22 <b>%</b>	Box Out	27 <b>½</b>	1 1/2



### SUMP DATA

Top of Drain to Bottom of Overflow	Capacity	Min. Operating		/IDTH @ centerline		DEPTH @ centerline	
	to Overtlow gal	Capacity gal	Тор	Bottom	Тор	Bottom	
12	57	44	50 1/4	47 <b>¾</b>	25	22 ½	