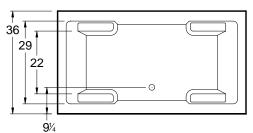
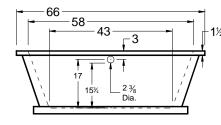
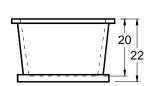


Always check the website for the most updated specifications: www.americh.com







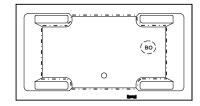


All bathtub dimensions are ± 1/2".

# Airbath System II

## Blower must be remotely located

(Diagram is required for custom blower connection locations)



#### LEGEND:



BLOWER OUTLET



REMOTE CONTROL (INVISIBLE MAGNETIC HOLDER)

#### STANDARD EQUIPMENT:

- Americh Remote Control (with AirBath System only)
- Integral Waste & Overflow in polished chrome trim

Note: Available with PB, PN, SN, or ORB trim at no additional charge if specified at time of order. (Requests after order is shipped are subject to \$75 charge for trim.)

#### **INSTALLATION TIPS**

- Install product according to Owners Manual and local codes.
- Hot water supply should be 65-75% of tub capacity or greater.
  Always consult your local plumber for recommendations as installations will vary.

#### **DIMENSIONS**

66" x 36" x 22" ( 1676 x 914 x 559 mm) Gallon to Overflow = 70 (Liters = 295)

MATERIAL: Acrylic (All Americh Standard Colors)

Dual Color Available (Premium Color Upcharge)

TUB FLOOR: Textured

**UNDERMOUNT: No** 

### **OPTIONAL ACCESSORIES**

• Pillows: 13" - Angle

• Linear Overflow

### **CODES AND COMPLIANCE**

Americh products meet or exceed these standards:

- Underwriters Laboratories (UL)
- Underwriters Laboratories Canada (cUL)
- Canadian Standards Association (CSA)
- ANSI Z124.1

Contact Americh for additional approvals.