

# GS-504-S / GS-505-S / GS-507-S

G00GS504S / G00GS505S / G00GS507S

### **TREYSTA**

## **Tub and Shower Faucet Rough-In Valve Assembly**

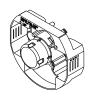
Use with trim kits for:

#### **SPECIFICATIONS**

Features/Benefits

GERBER.









GS-504-S

• Connection Type:

GS-504-S: 1/2" F1807 (crimp) PEX inlets, 1/2" IPS/sweat outlets GS-505-S: 1/2" IPS/sweat inlets, 1/2" IPS/sweat outlets

GS-507-S: 1/2" F1960 (cold expansion) PEX inlets, 1/2" IPS/sweat outlets

• Includes forged valve body, plaster guard and innovative pressure test



- Installed rough-in can be pressure tested to 150PSI (air or water), mixed or isolated inlets, using included pressure test plug
- Accommodates standard, back-to-back, and thin wall installations
- Integrated, easy-access mounting system
- Treysta cartridge ships with trim, sold separately









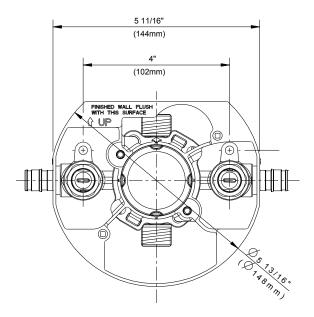
GS-507-S

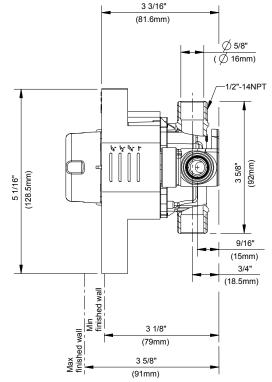
#### **Catalog Numbers**

GS-504-S F1807 inlets with stops GS-505-S IPS/sweat inlets with stops GS-507-S F1960 inlets with stops



**Standards & Certifications** 





Bubmillar imormation.	
lame:	Contractor:
ocation:	Contact #: