

There is more than 1 version of this model. Page down to identify the version you have. **Specifications**

DESCRIPTION

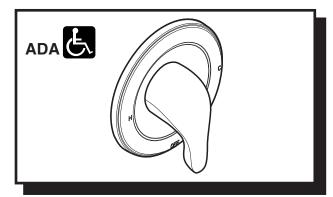
- Metal construction with a chrome plated finish
- Supplied with adjustable temperature limit stop
- **OPERATION**
 - Lever style handle
 - Temperature operates through an 180° arc of handle travel (full cold to full hot)
- CARTRIDGE
 - 1225 cartridge design
 - Nonmetallic/nonferrous and stainless steel materials
 - Accommodates back to back installations

STANDARDS

• Third party certified by CSA to meet CSA B-125 and ASME A112.18.1M and all applicable requirements referenced therein and complies with the applicable requirements of ANSI A117.1

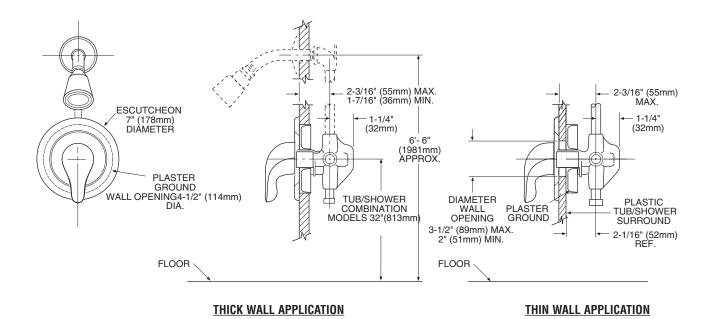
WARRANTY

- Lifetime limited warranty against leaks, drips and finish defects to the original consumer purchaser
- 5 year warranty if used in commercial installations



CHATEAU® Single-Handle Shower Trim Kit

Models: TL470 (Bulk Packed 12 per carton)



CRITICAL DIMENSIONS



ADA symbol applies to shower valve control only.



Specifications

DESCRIPTION

- Metal construction with a chrome plated or decorative chrome/LifeShine® polished brass or LifeShine® polished brass finish
 Supplied with adjustable temperature limit atom
- Supplied with adjustable temperature limit stop **OPERATION**
 - Pivot action lever style handle
 - Temperature operates through an 180° arc of handle travel (full cold to full hot)

CARTRIDGE

- 1225 cartridge design
- Nonmetallic/nonferrous and stainless steel materials
- Accommodates back to back installations

STANDARDS

• Third party certified by CSA to meet CSA B-125 and ASME A112.18.1M and all applicable requirements referenced therein and complies with the applicable requirements of ANSI A117.1

WARRANTY

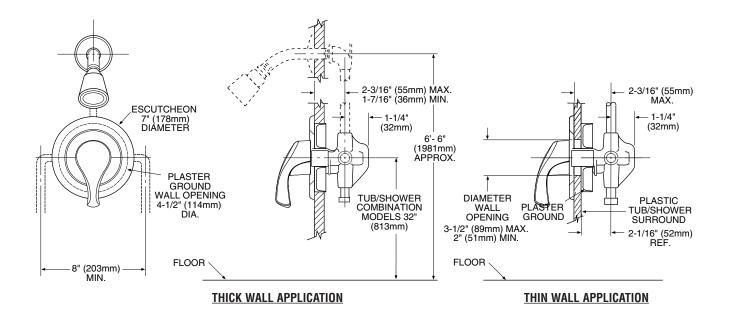
- Lifetime limited warranty against leaks, drips and finish defects to the original consumer purchaser
- 5 year warranty if used in commercial installations



CHATEAU® Single-Handle Shower Trim Kit

Models: TL470, *TL470P (Bulk Packed 12 per carton) * Discontinued 2/1/98

NOTE: See reverse side for illustrated parts



CRITICAL DIMENSIONS





ADA symbol applies to shower

valve control only.