robern

VM24H1D21P Cartesian... - Specification Sheet

Features

- Modular Vanity Build arrays both stacked and ganged
- Mates to both H1D21 (7.5" high) & H2D21 (15" high) Series
- Handleless ergonomic continuous drawer
- Includes 5 glass organizing bins

Construction

- All aluminum and glass construction designed for disassembly and recycle, aluminum structural frame and drawer sides, glass drawer fronts, and safety backed glass drawer bottom
- Heavy duty, full extension, soft close drawers slides
- Constructed for wall hanging loads with stone tops
- Glass fronts and optional side kits are replaceable
- Includes installation hardware using secure structural bolts
- Glass side kits sold separately

Codes/Standards Applicable

• Night Light Option is ETL certified to:

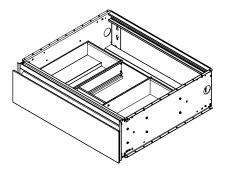
- UL 2108
- CSA Standard C22.2 No. 12

Dimensions

Height: 7-1/2" (191 mm) Width: 24-1/8" (613 mm) - with side kits installed Depth: 21-3/4" (552 mm)

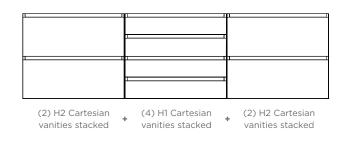
Options

- Choice of front Tip out, split plumbing drawer, or full width drawer
- Integrated LED night light (L) Light bar built into top frame provides drawer illumination
- Glass finish options: Mirror, patterned glass, and back painted glass gloss or matte
- Other widths available 12" (308 mm) / 30" (765 mm) / 36" (918 mm)
- 15" (381 mm) drawer height available H2
- Shallow depth available 18-3/4" (476 mm) D18



т
Т

Two H2 - 15" (381 mm) Cartesian vanities stacked Total height 30" (762 mm)



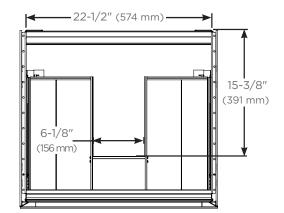
Model Number Key								
Vanity	Cartesian	Width	Height	Depth	Drawer Style	Glass Finish	Light	
\vee	М	24"	H1 = 7-1/2"	D21 = 21-3/4"	P = Plumbing	10 = Mirror	N = Base	
						11 = Tinted Gray Mirror	L = Night Light	
						12 = Satin Bronze		
						19 = Satin White		
						20 = Black		
						21 = White		
						22 = Beach		
						23 = Ocean		
						24 = Smoke Screen		
						25 = Silver Screen		
						26 = Matte White		
						27 = Matte Gray		
						28 = Matte Black		

Electrical System

• Night light option - 12VDC plug-in transformer Locate wall outlet as per installation instructions 209-1231

Optional Accessories

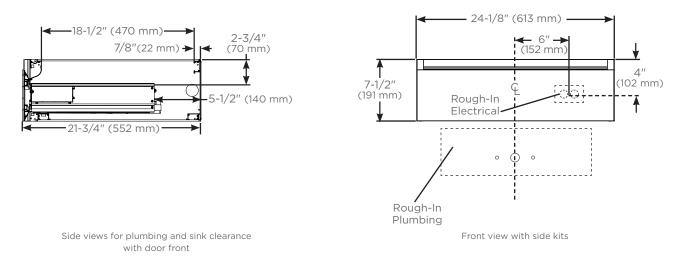
- Robern Engineered Stone Tops and porcelain sink available
 Assorted glass bins:
 - Divided storage (GLASSBIN6.38)
 - Medium (GLASSBIN5.25)
- Small (GLASSBIN3.25)
- Large (GLASSBIN8.5)



Top view for plumbing and sink clearance

- **Modularity Accessories** Available in 4 heights (based on final configuration)
- Side kits (Single):
 - 7-1/2" (VM1SKH1D21##)
 - 22-1/2" (VM1SKH3D21##)
- Side kits (**Pair**):
 - 7-1/2" (VM2SKH1D21##)
 - 22-1/2" (VM2SKH3D21##)
- Ganging kits:
 - 7-1/2" (VMGKITH1)
 - •22-1/2" (VMGKITH3)
- Alcove finishing kits:
 - 7-1/2" (VMAKITH1)
 - 22-1/2" (VMAKITH3)

- 15" (VM1SKH2D21##) • 30" (VM1SKH4D21##)
- 15" (VM2SKH2D21##)
- 30" (VM2SKH4D21##)
- 15" (VMGKITH2)30" (VMGKITH4)
- 15" (VMAKITH2)
- 30" (VMAKITH4)



Installation Notes

Install this product according to the installation guide 209-1231.

- The Robern Engineered Stone Tops and porcelain sinks are recommended for this vanity.
- Special site preparation is required. Wall bracing and Robern supplied hardware are recommended.
- If a sink will be installed, the plumbing must be roughed into the plumbing cutout area of the vanity. Refer to the sink rough-in and the vanity rough-in for proper placement. The water supply and drain lines must be installed before installing the vanity.

VM24H1D21P - Specification Sheet Page 2 of 2 229-1076_rA_060816 Robern, Inc | 701 N. Wilson Ave. | Bristol, PA 19007