THIS SPACE FOR DESIGNER/ENGINEER APPROVAL				
Job/Customer	Date	Contractor		
Model Specified	Qty	Approved By		
Designer/Engineer	Date	Contractor's PO#		
Submitted By	Date	Other		

H-2610W - Series

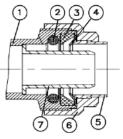
Forged Dezincification Resistant Brass Push Fittings 200 PSI / 200 $^\circ$ F Max ISO 9001



(R)

Lead free products are certified to ASSE 1061 & NSF/ANSI 61-G

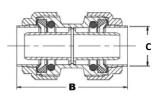
Push End Connection (for material identification)



NO.	DESCRIPTION	MATERIAL
1	BODY	BRASS
2	O-RING	EPDM
3	PROTECTOR	PLASTIC
4	GRIP RING	STAINLESS STEEL
5	RELEASE COLLAR	PLASTIC
6	NUT	BRASS
7	INNER LINING	PLASTIC

TEMP °F	WOG
100	200
150	200
200	200
250	N/A
300	N/A
350	N/A
366	N/A

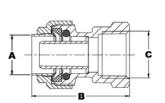




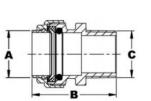
Push x Push Straight Coupling

rush x rush straight oouphing								
Standa	Standard Brass		Lead Free				С	
Item #	Ctn/Case	ltem#	Ctn/Case	Size	A	В	U	
		26101W	25/250	3/8"	3/8	1 5/8	3/8	
		26112W	25/250	3/8 x 1/2	3/8	1 7/8	1/2	
26102*	10/100	26102W	25/250	½″	1/2	1 7/8	1/2	
26103*	10/100	26103W	10/100	3⁄4"	3/4	2 3/16	3/4	
26104	5/50	26104W	9/90	1"	1	2 3/8	1	
		26132W	15/150	¾″ x ½″	3/4	2 1/8	1/2	
		26143W	9/90	1" x ¾"	1	2 1/2	3/4	









Push x FIP Straight Connector							
Standard Brass Lead Free		Size		В	С		
Item #	Ctn/Case	ltem#	Ctn/Case	Size	A	Б	U U
26202*	10/100	26202W	20/200	1⁄2"	1/2	1 5/8	1/2
26223	10/100	26223W	20/200	½″x ¾″	1/2	1 11/16	3/4
26203	10/100	26203W	12/120	3⁄4"	3/4	1 11/16	3/4
26204	5/50	26204W	9/90	1"	1	2 1/4	1

Push x MI	Push x MIP Straight Connector							
Standa	rd Brass	Lea	Lead Free				•	
Item #	Ctn/Case	ltem#	Ctn/Case	Size	A	В	С	
26302*	10/100	26302W	20/200	½"	1/2	1 3/4	1/2	
		26323W	20/200	½″x ¾″	1/2	1 3/4	3/4	
26303	10/100	26303W	15/150	3⁄4"	3/4	1 13/16	3/4	
26304	5/50	26304W	9/90	1"	1	1 15/16	1	
		26343W	9/90	¾" x 1"	3/4	2	1	



Quality and Commitment Since 1954

www.webstonevalves.com • Tel: (800) 225-9529 • Fax (800) 336-5133

Webstone product specifications in U.S. customary units are approximate and are provided for reference only. Webstone reserves the right to change or modify product design, construction, specifications or materials without prior notice and without incurring any obligation to make such changes and modifications on Webstone products previously or subsequently sold.

THIS SPACE FOR DESIGNER/ENGINEER APPROVAL				
Job/Customer	Date	Contractor		
Model Specified	Qty	Approved By		
Designer/Engineer	Date	Contractor's PO#		
Submitted By	Date	Other		

H-2612W Series

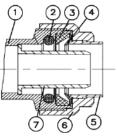
Forged Dezincification Resistant Brass Push Fittings 200 PSI / 200 $^\circ$ F Max ISO 9001



R

Lead free products are certified to ASSE 1061 & NSF/ANSI 61-G

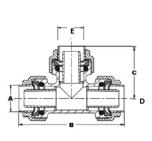
TEMP °F	WOG
100	200
150	200
200	200
250	N/A
300	N/A
350	N/A
366	N/A



C

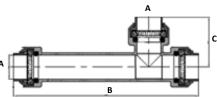
N O .	DESCRIPTION	MATERIAL
1	BODY	BRASS
2	O-RING	EPDM
3	PROTECTOR	PLASTIC
4	GRIP RING	STAINLESS STEEL
5	RELEASE COLLAR	PLASTIC
6	NUT	BRASS
7	INNER LINING	PLASTIC





Lea	d Free	Size	۸	В	С	D	Е
ltem#	Ctn/Case	5120	Size A		D U		C
26502W	12/120	1⁄2"	1/2	2 1/2	1 3/8	1/2	1/2
26503W	12/120	3/4"	3/4	3 1/8	1 5/8	3/4	3/4
26522W	18/180	¾" x ½" x ½"	3/4	2 13/16	1 5/16	1/2	1/2
26532W	15/150	¾″ x ¾″ x ½″	3/4	2 7/8	1 7/16	3/4	1/2
26533W	12/120	¾" x ½" x ¾"	3/4	2 7/8	1 1/2	1/2	3/4
26504W	6/60	1"	1	3 5/8	1 15/16	1	1
26543W	6/60	1" x 1" x ¾"	1	3 3/8	1 3⁄4	1	3/4





Push x Push x Push Repair Tee						
ITEM # Lead Free	Size	Ctn/Case	A	В	С	
26702W	1⁄2"	8/80	1/2	7/8	5 1/16	
26703W	3⁄4"	6/60	3/4	7/8	5 5/16	

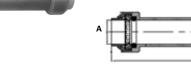
Push x Push x FIP Repair Tee						
ITEM # Lead Free	Size	Ctn/Case	Α	В	C	
26722W	½"	8/80	1/2	5 1/16	1 1/16	
26733W	3⁄4"	6/60	3/4	5 5/16	1 3/16	

Push x Push Slip Coupling								
ITEM # Size Ctn/Case A B C								
26122W	15/150	<u>¹∕</u> ₂"	1 1/16	1/2	4 1/2			
26133W	5/50	3/4"	1 1/4	3/4	4 1/2			
26144W	5/50	1"	1 5/8	1	4 1/2			

Quality and Commitment Since 1954

www.webstonevalves.com • Tel: (800) 225-9529 • Fax (800) 336-5133

VALVE INNOVATION Webstone product specifications in U.S. customary units are approximate and are provided for reference only. Webstone reserves the right to change or modify product design, construction, specifications or materials without prior notice and without incurring any obligation to make such changes and modifications on Webstone products previously or subsequently sold.



P



N

Ne



THIS SPACE FOR DESIGNER/ENGINEER APPROVAL						
Job/Customer	Date	Contractor				
Model Specified	Qty	Approved By				
Designer/Engineer	Date	Contractor's PO#				
Submitted By	Date	Other				

H-2620W - Series

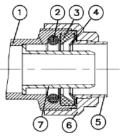
Forged Dezincification Resistant Brass Push Fittings 200 PSI / 200 $^\circ$ F Max ISO 9001



(R)

Lead free products are certified to ASSE 1061 & NSF/ANSI 61-G


Push End Connection (for material identification)



DESCRIPTION	MATERIAL
BODY	BRASS
O-RING	EPDM
PROTECTOR	PLASTIC
GRIP RING	STAINLESS STEEL
RELEASE COLLAR	PLASTIC
NUT	BRASS
INNER LINING	PLASTIC
	BODY O-RING PROTECTOR GRIP RING RELEASE COLLAR NUT

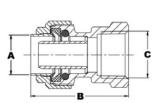
TEMP °F	WOG
100	200
150	200
200	200
250	N/A
300	N/A
350	N/A
366	N/A



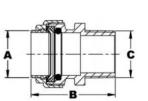


Push x Push Straight Coupling

Standard Brass		Lead Free		C1			с	
ltem #	Ctn/Case	ltem#	Ctn/Case	Size	A	В	ι L	
		26101W	25/250	3/8"	3/8	1 5/8	3/8	
		26112W	25/250	3/8 x 1/2	3/8	1 7/8	1/2	
26102*	10/100	26102W	25/250	½"	1/2	1 7/8	1/2	
26103*	10/100	26103W	10/100	3⁄4"	3/4	2 3/16	3/4	
26104	5/50	26104W	9/90	1"	1	2 3/8	1	
		26132W	15/150	¾″ x ½″	3/4	2 1/8	1/2	
		26143W	9/90	1" x ¾"	1	2 1/2	3/4	







Push x FIP Straight Connector								
Standard Brass Lead Free out a p						0		
ltem #	Ctn/Case	ltem#	Ctn/Case	Size	A	В	С	
26202*	10/100	26202W	20/200	1⁄2"	1/2	1 5/8	1/2	
26223	10/100	26223W	20/200	½″x ¾″	1/2	1 11/16	3/4	
26203	10/100	26203W	12/120	3⁄4"	3/4	1 11/16	3/4	
26204	5/50	26204W	9/90	1"	1	2 1/4	1	

Push x MIP Straight Connector								
Standa	rd Brass	d Free	C		_			
ltem #	Ctn/Case	ltem#	Ctn/Case	Size	A	В	С	
26302*	10/100	26302W	20/200	1⁄2"	1/2	1 3/4	1/2	
		26323W	20/200	½″ x ¾″	1/2	1 3/4	3/4	
26303	10/100	26303W	15/150	3⁄4"	3/4	1 13/16	3/4	
26304	5/50	26304W	9/90	1"	1	1 15/16	1	
		26343W	9/90	3⁄4" x 1"	3/4	2	1	



Quality and Commitment Since 1954

www.webstonevalves.com • Tel: (800) 225-9529 • Fax (800) 336-5133

Webstone product specifications in U.S. customary units are approximate and are provided for reference only. Webstone reserves the right to change or modify product design, construction, specifications or materials without prior notice and without incurring any obligation to make such changes and modifications on Webstone products previously or subsequently sold.

THIS SPACE FOR DESIGNER/ENGINEER APPROVAL						
Job/Customer	Date	Contractor				
Model Specified	Qty	Approved By				
Designer/Engineer	Date	Contractor's PO#				
Submitted By	Date	Other				

H-2630W - Series


Forged Dezincification Resistant Brass Push Fittings 200 PSI / 200 $^\circ$ F Max ISO 9001



(R)

Lead free products are certified to ASSE 1061 & NSF/ANSI 61-G

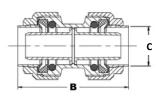
Push End Connection (for material identification)



NO.	DESCRIPTION	MATERIAL
1	BODY	BRASS
2	O-RING	EPDM
3	PROTECTOR	PLASTIC
4	GRIP RING	STAINLESS STEEL
5	RELEASE COLLAR	PLASTIC
6	NUT	BRASS
7	INNER LINING	PLASTIC

TEMP °F	WOG
100	200
150	200
200	200
250	N/A
300	N/A
350	N/A
366	N/A







Push x Push Straight Coupling

Standard Brass		Lead Free		C1			с	
Item #	Ctn/Case	ltem#	Ctn/Case	Size	A	В	U	
		26101W	25/250	3/8"	3/8	1 5/8	3/8	
		26112W	25/250	3/8 x 1/2	3/8	1 7/8	1/2	
26102*	10/100	26102W	25/250	½"	1/2	1 7/8	1/2	
26103*	10/100	26103W	10/100	3⁄4"	3/4	2 3/16	3/4	
26104	5/50	26104W	9/90	1"	1	2 3/8	1	
		26132W	15/150	¾″ x ½″	3/4	2 1/8	1/2	
		26143W	9/90	1" x ¾"	1	2 1/2	3/4	









Push x FIP Straight Connector											
Standard Brass		Lead Free		Size	٨	р	С				
Item #	Ctn/Case	ltem#	Ctn/Case	Size	A	В	U U				
26202*	10/100	26202W	20/200	½"	1/2	1 5/8	1/2				
26223	10/100	26223W	20/200	½″ x ¾″	1/2	1 11/16	3/4				
26203	10/100	26203W	12/120	3⁄4"	3/4	1 11/16	3/4				
26204	5/50	26204W	9/90	1"	1	2 1/4	1				

Push x MIP Straight Connector											
Standard Brass		Lead Free		C1-+			0				
Item #	Ctn/Case	ltem#	Ctn/Case	Size	A	В	С				
26302*	10/100	26302W	20/200	1⁄2"	1/2	1 3/4	1/2				
		26323W	20/200	½″x ¾″	1/2	1 3/4	3/4				
26303	10/100	26303W	15/150	3⁄4"	3/4	1 13/16	3/4				
26304	5/50	26304W	9/90	1"	1	1 15/16	1				
		26343W	9/90	¾" x 1"	3/4	2	1				



Quality and Commitment Since 1954

www.webstonevalves.com • Tel: (800) 225-9529 • Fax (800) 336-5133

Webstone product specifications in U.S. customary units are approximate and are provided for reference only. Webstone reserves the right to change or modify product design, construction, specifications or materials without prior notice and without incurring any obligation to make such changes and modifications on Webstone products previously or subsequently sold.